

## T-1 3/4 (5mm) VARIABLE HEIGHT LED BOARD INDICATOR

Part Number: WP7113BR6.35/YD YELLOW

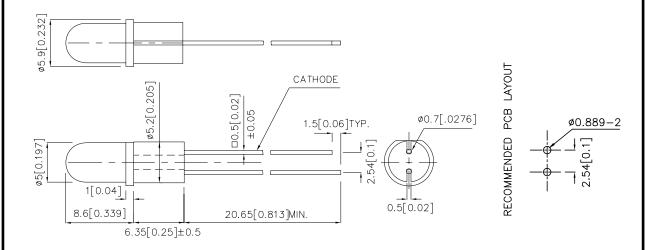
#### **Features**

- •LED FIRMLY HELD BY SPACER-NO ADDITIONAL FIXTURING OR GLUEING NECESSARY.
- •SUITABLE FOR BACK PANEL ILLUMINATION, CIRCUIT BOARD INDICATOR, LED INDICATOR.
- ●UL RATING:94V-0.
- •HOUSING MATERIAL:TYPE 66 NYLON.
- ●RoHS COMPLIANT.

## **Description**

The Yellow source color devices are made with Gallium Arsenide Phosphide on Gallium Phosphide Yellow Light Emitting Diode.

## **Package Dimensions**



#### Notes

- All dimensions are in millimeters (inches).
- 2. Tolerance is ±0.25(0.01") unless otherwise noted.
- 3. Lead spacing is measured where the leads emerge from the package.

4. Specifications are subject to change without notice.





SPEC NO: DSAF2106 REV NO: V.2 DATE: MAY/04/2007 PAGE: 1 OF 4
APPROVED: WYNEC CHECKED: Allen Liu DRAWN:D.M.LIU ERP:1102001497

## Kingbright

### **Selection Guide**

Part No.	Dice	Iv (mcd) [2] @ 10mA		,	Viewing Angle [1]
			Min.	Тур.	2 θ 1/2
WP7113BR6.35/YD	YELLOW (GaAsP/GaP)	YELLOW DIFFUSED	5	20	30°

#### Notes

- 1.  $\theta$ 1/2 is the angle from optical centerline where the luminous intensity is 1/2 the optical centerline value.
- 2. Luminous intensity/ luminous Flux: +/-15%.

## Electrical / Optical Characteristics at Ta=25°C

Symbol	Parameter	Device	Тур.	Max.	Units	Test Conditions
λpeak	Peak Wavelength	Yellow	590		nm	IF=20mA
λD [1]	Dominant Wavelength	Yellow	588		nm	IF=20mA
Δλ1/2	Spectral Line Half-width	Yellow	35		nm	IF=20mA
С	Capacitance	Yellow	20		pF	VF=0V;f=1MHz
VF [2]	Forward Voltage	Yellow	2.1	2.5	V	IF=20mA
lR	Reverse Current	Yellow		10	uA	VR= 5V

### Notes:

1.Wavelength: +/-1nm.2. Forward Voltage: +/-0.1V.

## Absolute Maximum Ratings at Ta=25°C

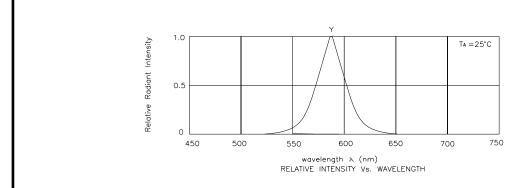
Parameter	Yellow		
Power dissipation	75	mW	
DC Forward Current	30	mA	
Peak Forward Current [1]	140	mA	
Reverse Voltage	5	V	
Operating / Storage Temperature	-40°C To +85°C	·	
Lead Solder Temperature [2]	260°C For 3 Seconds		
Lead Solder Temperature [3]	260°C For 5 Seconds		

#### Notes

- 1. 1/10 Duty Cycle, 0.1ms Pulse Width.
- 2. 2mm below package base.
- 3. 5mm below package base.

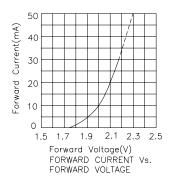
SPEC NO: DSAF2106 REV NO: V.2 DATE: MAY/04/2007 PAGE: 2 OF 4
APPROVED: WYNEC CHECKED: Allen Liu DRAWN:D.M.LIU ERP:1102001497

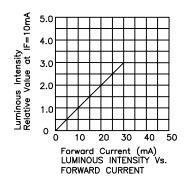
# **Kingbright**

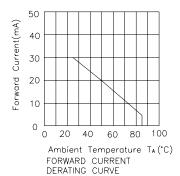


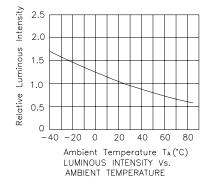
Yellow

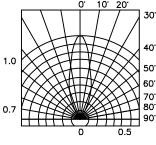
### WP7113BR6.35/YD







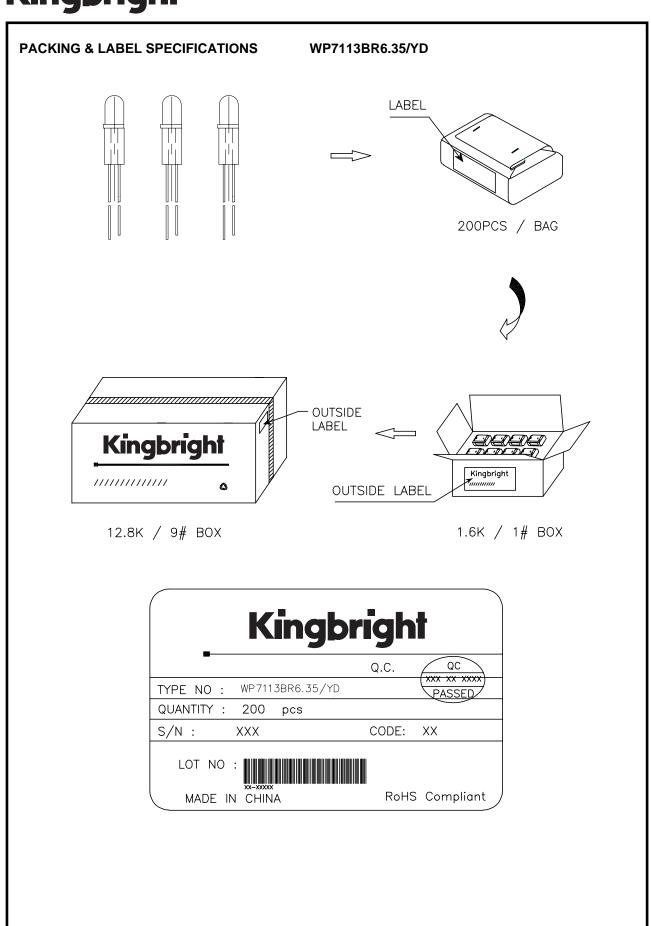




SPATIAL DISTRIBUTION

SPEC NO: DSAF2106 APPROVED: WYNEC REV NO: V.2 CHECKED: Allen Liu DATE: MAY/04/2007 DRAWN:D.M.LIU PAGE: 3 OF 4 ERP:1102001497

## Kingbright



SPEC NO: DSAF2106 APPROVED: WYNEC REV NO: V.2 CHECKED: Allen Liu DATE: MAY/04/2007 DRAWN:D.M.LIU PAGE: 4 OF 4 ERP:1102001497